Share class C



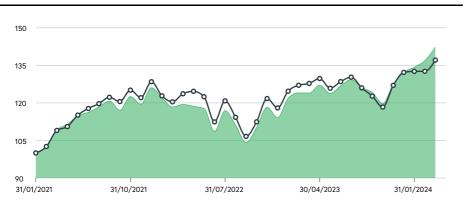
AS OF MARCH 2024

Fund Objective

The Osmosis Resource Efficient European Equities Fund seeks superior risk-adjusted returns by targeting maximum resource efficiency exposure relative to the MSCI Europe. The portfolio has tight risk controls whereby the country and GICS sector exposures are capped to +/-1% to the benchmark whilst non-complementary style factors are also controlled. Financials are included on a completion basis and are given exposures which best complement the common factors that Resource Efficiency naturally exhibits. The Fund excludes tobacco and any companies that breach the UN Global Compact's social and governance safeguards. The resulting portfolio demonstrates significantly less ownership of Carbon, Water and Waste than the respective benchmark.

This Fund has been classified as an Article 8 product under the framework of the EU Sustainable Finance **Disclosure Regulation**

Fund Performance V MSCI Europe (EUR) NTR



-o- Osmosis Resource Efficient European Equities Fund -o- MSCI Europe (EUR) NTR

Bloomberg, MSCI and Osmosis Investment Management. Returns represent the relevant share class performance since inception with dividends reinvested. Returns are net of all fees. Please see the Important Information disclaimer on the last page of this factsheet.

Return Profile* (as of 28/03/2024)

	1 Mon	3 Mon	6 Mon	1 YR	3 YR	YTD	Since Inc
Osmosis Resource Efficient European Equities Fund - Net of Fees	3.38%	3.71%	11.73%	7.30%	25.78%	3.71%	37.10%
MSCI Europe (EUR) NTR	3.94%	7.63%	14.56%	14.79%	30.31%	7.63%	42.25%
Excess Return	-0.57%	-3.92%	-2.83%	-7.49%	-4.53%	-3.92%	-5.15%

Bloomberg, MSCI and Osmosis Investment Management.Returns represent the relevant share class performance since inception using month end data. Returns are net of all fees. Please see the Important Information disclaimer on the last page of this factsheet.

Annualized Returns* (as of 28/03/2024)

	Returns	Volatility	Info. Ratio
Osmosis Resource Efficient European Equities Fund - Net of Fees	10.48%	13.96%	-
MSCI Europe (EUR) NTR	11.77%	13.61%	-
Excess Return	-1.29%	3.04%	-0.43

Source

Bloomberg, MSCI and Osmosis Investment Management.Returns represent the relevant share class performance since inception using month end data. Returns are net of all fees. Please see the Important Information disclaimer on the last page of this factsheet.

Fund Facts

ISIN IE00B88C5R53

Launch Date 29/01/2021

NAV (as at 28/03/2024) 25.55

NAV Monthly Chg 3.38

Fund Details (AS OF 28/03/2024)

Bloomberg Lipper **PGOMWFC** 68168655

Product Domicile Open Ended Ireland **UCITS**

Dealing

Valuation Point Daily (10 am for same day)

10am, Daily

Share Type **Fund Size** Accumulating 77.91

Class Currency Min Investment **EUR** 1,000,000

AMC Entry/Exit/Perf Fee

0.65 % 0/0/0

TER 0.76 %

Professional Information

Manager & Osmosis Investment Distributor

Mgmt.

Promoter Prescient Investment

Management (Ireland)

Custodian Northern Trust

(Ireland)

Auditor FΥ

Administrator Prescient Fund

Services (Ireland)

Limited

Share class C



AS OF MARCH 2024

Annual Returns* (as of 28/03/2024)

	2021	2022	2023	YTD
Osmosis Resource Efficient European Equities Fund - Net of Fees	28.47%	-8.15%	12.03%	3.71%
MSCI Europe (EUR) NTR	26.07%	-9.49%	15.83%	7.63%
Excess Return	2.40%	1.34%	-3.80%	-3.92%

Source:

Bloomberg, MSCI and Osmosis Investment Management.Returns represent the relevant share class performance since inception using month end data. Returns are net of all fees. Please see the Important Information disclaimer on the last page of this factsheet.

Characteristics

Osmosis Res	ource Efficient European Equities Fund	Index
Number of holdings	64	421
Average Weighted Market Cap (Billions)	\$75.23	\$116.07
Median Market Cap (Billions)	\$30.85	\$15.5
Trailing P/E	13.02	15.12
Price-to-Book Value	2.08	2.11
Price-to-Cash Flow	8.87	9.91
ROE	19.03	17.01
Dividend Yield	3.43	3.21
Active share	74.34%	

Source:

Bloomberg, MSCI and Osmosis Investment Management. Dividend yield is over the course of a year.

Top 10 Holdings

SAP SE		3.51 %
MERCEDES-BENZ GROUP AG		3.51 %
SONOVA HOLDING AG		3.50 %
CENTRICA PLC		3.49 %
L'OREAL SA		3.46 %
ASTRAZENECA PLC		3.21 %
REXEL SA		3.16 %
RANDSTAD NV		3.08 %
ROCHE HOLDING AG		2.99 %
VESTAS WIND SYSTEMS A/S		2.97 %
	Total	32.89 %

Source:

Bloomberg, MSCI and Osmosis Investment Management

Investment Process

Selection Pool

The MSCI Europe Index.

Disclosure Filter

Exclude tobacco companies and those companies in breach of the UN Global Compact. Companies that report on Carbon, Water and Waste will be assigned a resource efficiency score.

Resource Efficiency Score

Refine raw data to reflect productive use of Carbon, Water and Waste resources.
Calculate intensities for each factor and allocate a resource efficiency metric for each company.

Optimise On Resource Efficiency Alpha Signal

Companies with a positive RE score are ranked within their relative sectors. Country and sector constraints are applied.

Rebalanced

The strategy is rebalanced on a monthly basis in line with , updates in the resource efficiency data and risk models.

Contact

For further information, please contact:

Email: investorrelations@osmosisim.com

Direct: +44 (0) 20 3928 6555

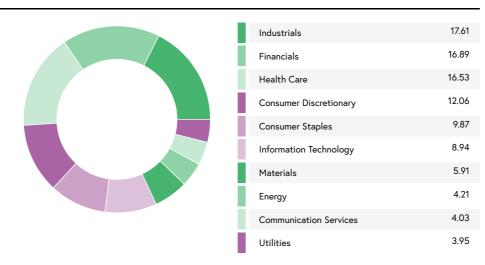
Mobile: +44 (0) 79 7160 4030

Share class C



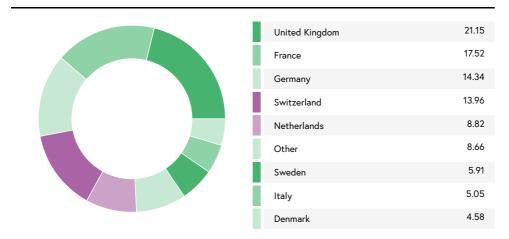
AS OF MARCH 2024

Sector Allocations



Source: Bloomberg, MSCI and Osmosis Investment Management.

Country Allocations



Source: Bloomberg, MSCI and Osmosis Investment Management.

Environmental Footprint



Bloomberg, MSCI and Osmosis Investment Management. Environmental Footprint data is given to the end of March 2024.

Contact

For further information, please contact:

Email: investorrelations@osmosisim.com

Direct: +44 (0) 20 3928 6555

Mobile: +44 (0) 79 7160 4030

Share class C



AS OF MARCH 2024

Important Information

This document is issued by Osmosis Investment Management UK Limited ("Osmosis"). Osmosis is regulated in the UK by the Financial Conduct Authority.

Investments like these are not appropriate for most investors as they are speculative and involve a high degree risk, including risk of loss of capital. There is no assurance that any implied or stated objectives will be met. This material is provided for illustrative purposes only.

This document is issued by Osmosis Investment Management UK Limited ("Osmosis"). Osmosis is authorized and regulated by the Financial Conduct Authority ("FCA"). This document is a "financial promotion" within the scope of the rules of the FCA. This document is intended only for the use of clients who are professional clients or eligible counterparties under the rules of the FCA, and is not intended for retail clients. This document is not for public circulation and persons who do not fall within the categories described above may not act upon the information contained within it. The issuance of and details contained in this document does not constitute an offer or solicitation for, or advice that you should enter into, the purchase or sale of any security, commodity or other investment product or investment agreement, or any other contract, agreement or structure whatsoever. You are solely responsible for making your own independent appraisal of and investigations into the products, investments, strategies and transactions referred to in this document and you should not rely on any information in this document as constituting investment advice. Neither Osmosis nor any of its officers, employees or agents are responsible for providing you with legal, tax or other specialist advice and you should make your own arrangements in respect of this accordingly. Osmosis has based this document on information obtained from sources it believes to be reliable but which have not been independently verified. Osmosis is under no obligation and gives no undertaking to keep the information in this document up to date. No representation or warranty, express or implied, is or will be made, and no responsibility or liability is or will be accepted by Osmosis, or by any of its officers, employees or agents, in relation to the accuracy or completeness of this document or of any information contained within it. Accordingly, except in the case of fraudulent misrepresentation, neither Osmosis nor any of its officers, employments or agen

Collective Investment Schemes in Securities (CIS) should be considered as medium to long-term investments. The value may go up as well as down and past performance is not necessarily a guide to future performance. CIS's are traded at the ruling price and can engage in scrip lending and borrowing. The collective investment scheme may borrow up to 10% of the market value of the portfolio to bridge insufficient liquidity. There is no guarantee in respect of capital or returns in a portfolio. A CIS may be closed to new investors in order for it to be managed more efficiently in accordance with its mandate. CIS prices are calculated on a net asset basis, which is the total value of all the assets in the portfolio including any income accruals and less any permissible deductions (brokerage, STT, VAT, auditor's fees, bank charges, trustee and custodian fees and the annual management fees) from the portfolio divided by the number of participatory interests (shares) in issue. Forward pricing is used. The Fund's Total Expense Ratio (TER) reflects the percentage of the average Net Asset Value (NAV) of the portfolio that was incurred as charges, levies and fees related to the management of the portfolio. A higher TER does not necessarily imply a poor return, nor does a low TER imply a good return. The current TER cannot be regarded as an indication of future TER's. During the phase in period TER's do not include information gathered over a full year.

The Fund is a sub-fund of the Prescient Global Funds plc, an open-ended umbrella type investment company, with segregated liability between its sub-funds, authorized by the Central Bank of Ireland, as an undertaking for collective investment in transferable securities under the European Communities (UCITS) Regulation, 2011 as amended (the Regulations). It is managed by Prescient Fund Services (Ireland) Limited of 49 Upper Mount Street, Dublin 2, Ireland, which is authorized by the Central Bank of Ireland, as a UCITS Management Company. Osmosis Investment Management UK Limited is the Investment Manager, responsible for managing the Fund's investments. The Prescient Global Funds plc full prospectus (including the supplements for each sub-fund) and the KIID is available free of charge from the Manager. Any offering is made only pursuant to the relevant offering document, together with the current financial statements of the relevant sub-fund, and the relevant subscription application forms, all of which must be read in their entirety together with the Prospectus, Supplements and the KIID. No offer to purchase shares will be made or accepted prior to receipt by the offeree of these documents, and the completion of all appropriate documentation. Changes in exchange rates may have an adverse effect on the value, price or income of the product. Independent Financial advice, should be sought as not all investments are appropriate for all investors.

Where foreign securities are included in a portfolio there may be potential constraints on liquidity and the repatriation of funds, macroeconomic risks, political risks, foreign exchange risks, tax risks, settlement risks; and potential limitations on the availability of market information. The investor acknowledges the inherent risk associated with the selected investments and that there are no guarantees. Please note that all documents, notifications of deposit, investment, redemption and switch applications must be received by Prescient by or before 10:00 (UK), to be transacted at the net asset value price for that day. Where all required documentation is not received before the stated cut off time Prescient shall not be obliged to transact at the net asset value price as agreed to.

Performance has been calculated using net NAV to NAV numbers with income reinvested. The performance for each period shown reflects the return for investors who have been fully invested for that period. Individual investor performance may differ as a result of initial fees, the actual investment date, the date of reinvestments and dividend withholding tax. Full performance calculations are available from the manager on request

For any additional information such as fund prices, brochures and application forms please go to the Manager. Osmosis is a wholly owned subsidiary of Osmosis (Holdings) Limited which is the parent company of a UK based group of companies.

ESG Criteria: Environmental, Social, and Governance ("ESG") criteria are incorporated into the portfolio construction of all Osmosis's products. Utilising ESG as an investment factor has risks including that it may not encompass all environmental, social, or governance issues, and as with all investment approaches, there are no guarantees that it will lead to greater portfolio performance. For more information on the Osmosis approach to ESG, please see our separate <u>ESG disclosures</u>.

SFDR. All of Osmosis' funds have been classified as an Article 8 product under the framework of the EU Sustainable Finance Disclosure Regulation. For more information please click the links below to see the respective SFDR fund document.

- Resource Efficient Core Equity Fund
- Resource Efficient Core Equity Ex-Fossil Fuels Fund (CCF)
- Resource Efficient Developed Markets Core Equity (ex-Fossil Fuels) Fund (ICAV)
- Resource Efficient European Equities Fund

Contact

For further information, please contact:

Email: investorrelations@osmosisim.com

Direct: +44 (0) 20 3928 6555

Mobile: +44 (0) 79 7160 4030